

# 1-5/8" Polyurethane Insulated Versatile Replacement Section

Amarr<sup>®</sup> 2747

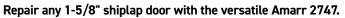


## The Ideal Replacement Section for Shiplap Doors.

- Compatible section profile
- Similar exterior and interior groove designs
- Energy-efficient, foamed-in-place polyurethane insulation
- Comparable section weights requires no spring change





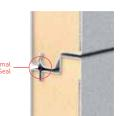


### CONSTRUCTION

#### Amarr 2747 15.1

- Heavy-Duty, 1-5/8" 27-gauge steel
- · Shiplap section profile design
- · Wide groove steel exterior
- · Pencil groove steel interior
- Continuous steel backer strip
- hinge reinforcement
- Triple-contact fin bottom seal with integrated T-slot retainer
- Forward positioned thermal seal for improved performance





PANEL DESIGNS

#### Vertical Lift, Low Headroom, and Follow the Roof Pitch. Custom track configurations are also available. For drawings and more information, please visit www.amarr.com. Springs: Torsion springs are oil tempered, helical wound and custom computed for each

Track: All Amarr doors are available with both 2" or 3" track in Standard Lift, High Lift,

door for a minimum 10,000 cycle life. Optional springs are available up to 100,000 cycle life. Standard Hardware: Galvanized steel hinges and track brackets. All rollers have minimum 10-ball bearings.


### RAPID

Rapid Install Vertical Lift: Designed specifically for commercial warehouse and dock doors and saves approximately 20 minutes of installation time per door due to fewer jamb attachments and a pre-assembled, one-piece track. Available for door sizes up to 9'4" x10'. For more information, please visit www.amarr.com.

SPECIFICATIONS	Heavy-Duty
	Amarr 2747
EXTERIOR STEEL THICKNESS	27 ga
PANEL DESIGN	Wide Groove
STEEL EMBOSSMENT	Stucco
DOOR THICKNESS	1-5/8" (4.1cm)
CONSTRUCTION LAYERS	Triple
INSULATION <sup>1</sup>	Polyurethane
R-VALUE <sup>2</sup>	15.1
U-VALUE	0.066
MINIMUM WIDTH	5'
MAXIMUM WIDTH	24' 2"
MINIMUM HEIGHT	7'
MAXIMUM HEIGHT	26' 1"
RAPID INSTALL VERTICAL LIFT	•
PAINT FINISH WARRANTY <sup>4</sup>	10 Years
WORKMANSHIP/HARDWARE WARRANTY <sup>4</sup>	1 Year
<sup>1</sup> Insulation has passed self-ignition <sup>2</sup> Amarc 2747 calculated door	<sup>3</sup> For complete warranty details

Insulation has passed self-ignition, flamespread and smoke developed flamespreau and index fire testing.

Amarr 2747 calculated door section R-value is in accordance For complete warranty details, visit amarr.com or contact your with DASMA TDS-163. local Amarr dealer





26" x 13" DOUBLE INSULATED ACRYLIC WINDOWS WITH BLACK FRAME

**STEEL COLORS** Actual paint colors may vary from samples shown

SANDTONE





24" x 8" TEMPERED INSULATED WITH BLACK FRAME



COMMERCIAL BROWN

For custom colors, select from more than 600 approved, factory-applied Sherwin-Williams SnapDry™ paint colors in the Amarr Color Zone Amarr\*Color Zone 

offering. SnapDry paint is resistant to dirt, fingerprints and UV weathering. Visit your local Sherwin-Williams \*Price upcharge applies.





Amarr Company Amarr

165 Carriage Court Winston-Salem, NC 27105 800.503.DOOR www.amarr.com

Sectional door products from Amarr Company may be the subject of one or more U.S. and/or foreign, issued, and/or pending, design and/or utility patents. Amarr as word and logo are trademarks owned by Amarr Company. Door specifications and technical data subject to change without notice. © ASSA ABLOY. Printed in USA Form #5671021/PDF

FOR TECHNICAL QUESTIONS: 1.866.366.4814





WINDOW OPTIONS

